















DATACENTRE

Master MPS













Flywheel







3:1 10-100 kVA



3:3 10-200 kVA

HIGHLIGHTS

- Efficiency Control System (ECS)
- Robust and reliable
- Galvanic isolation
- High overload capacity
- Extensive parallel configurations



TOTAL PROTECTION

Master MPS series UPS provide maximum protection and power quality for mission critical loads, including data centres, industrial processes, telecommunications, security and electro-medical systems. Master MPS is an ON LINE double conversion UPS (VFI SS 111 - IEC EN 62040-3) with a transformer isolated inverter.

The Master MPS range includes threephase input and single-phase output versions from 10 to 100 kVA, and threephase input and output versions from 10 to 200 kVA

All versions are provided with a 6-pulse thyristor-based rectifier, with or without optional harmonic filters. A 12-pulse thyristor-based rectifier is available on



request for the 60 and 80 kVA versions with or without optional harmonic filters.

EASY SOURCE

Master MPS makes supplying the UPS from generator sets and MT/BT transformers simpler and more efficient, reducing power loss in the system and coils, correcting the power factor and eliminating current harmonics created by the loads supplied by the UPS. In addition to this, the progressive rectifier start up (power walk-in) and the option to reduce battery charging currents, allow for a reduction in the input current

This means less demand on the source, which is particularly useful when the source is a generator set.

FLEXIBILITY

Master MPS is suitable for a wide range of applications including IT and the most demanding industrial environments.

The UPS is suitable for power capacitive loads such as blade servers, from 0.9 leading to 0.8 lagging. With a broad range of accessories and options, complex configurations and system architectures can be achieved to guarantee maximum power availability and the option to add new UPS without interruption to existing installation

BATTERY CARE SYSTEM: MAXIMUM BATTERY CARE

Normally the batteries are kept charged by the rectifier; when mains power fails, the UPS uses this energy source to power the consumers. Proper battery care is therefore critical to ensuring correct UPS operation under emergency conditions. The Riello UPS battery care system consists of a series of functions designed to optimise battery management and achieve the best performance and operating life possible.


Master MPS is also compatible with different battery technologies: vented open lead acid, VRLA AGM, Gel, NiCd, Flywheels, Supercaps and Lithium.

SPECIFIC SOLUTIONS

The UPS can be adapted to meet the most specific requirements. Contact our TEC team to discuss specific solutions and options not listed in this catalogue.

ADVANCED COMMUNICATIONS

- Compatible with Riello Connect for remote monitoring;
- Advanced multi-platform communications for all operating systems and network environments: PowerShield³ monitoring and shutdown software included for Windows operating systems 10, 8, 7, Hyper-V, 2019, 2016, 2012, and previous versions, Mac OS X, Linux, VMWare ESXi, Citrix XenServer and other Unix operating systems;
- Double RS232 serial:
- 2 slots for the installation of optional communications accessories such as network adapters, potential free contacts, etc.;
- REPO Remote Emergency Power Off for switching off the UPS via a remote emergency button;
- Input for the connection of the auxiliary contact of an external manual bypass;
- Input for synchronisation from an external source;



Detail of connection area

 Graphic display panel for remote connection.

MAXIMUM RELIABILITY AND AVAILABILITY

- Distributed or centralised parallel configuration of up to 8 units redundant (N+1) or power parallel system. Parallel configurations using models with different power ratings are also possible;
- Hot System Expansion (HSE): allows the addition of a further UPS into an existing system, without the need to switch off the existing UPS or transfer them to bypass mode. This guarantees maximum load protection, even during maintenance and system expansion;
- Maximum levels of availability, even in the event of an interruption to the parallel bus cable: the system is "FAULT TOLERANT".

It is not affected by connection cable faults and continues powering the load without disruption, signalling an alarm condition;

• Efficiency Control System (ECS): a system to optimise the operating efficiency of parallel systems, according to the power required by the load. N+1 redundancy is guaranteed, with every UPS working in parallel at the best load level possible to achieve higher overall efficiency.

OPTIONS

• UPS Group Synchroniser (UGS)

Allows two or more non-parallel UPS devices to remain synchronised even during mains power failure.

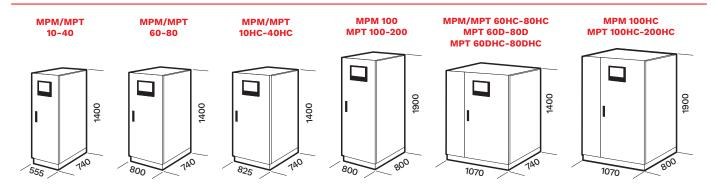
The UGS also enables a Riello UPS to be synchronised with another power source that is independent and of a different power rating.

• Parallel Systems Joiner (PSJ)

Allows two groups of UPS to be connected in parallel whilst operating, in the event of maintenance (with no interruption to the output), using a power coupling switch.

Should one of the UPS in one of the parallel groups fail, it is automatically excluded.

The PSJ connects the remaining UPS, to the other parallel group via an external bypass, in order to continue to guarantee load redundancy.

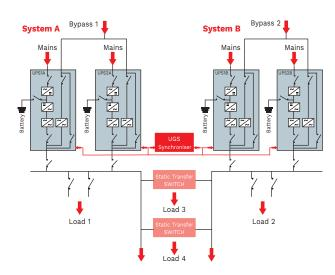


HC= Version with filtering of 5th or 11th harmonics D= Twelve-phase version

DUAL BUS CONFIGURATION

Solution to ensure redundancy up to the distribution of the power supply to the loads and improved STS operation.

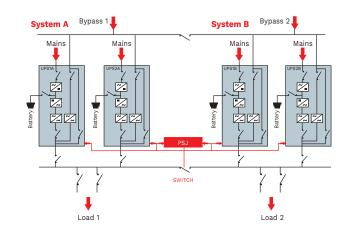
+ Downstream fault discrimination



DYNAMIC BUS CONFIGURATION

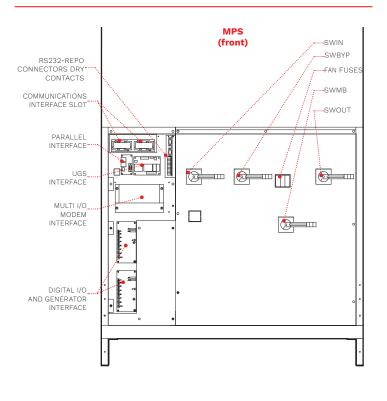
Solution to ensure redundancy of the power supply even during maintenance.

+ High availability and redundancy



DETAILS





OPTIONS

SOFTWARE

PowerShield ³
PowerNetGuard
ACCESSORIES
NETMAN 204
MULTICOM 302
MULTICOM 352
MULTICOM 411

MULTI I/O	
MULTIPANEL	
MBB 100 A	

PRODUCT ACCESSORIES

Battery temperature sensor Filtering of 5th and 11th harmonics (HC)

Isolation transformer
Synchronisation device (UGS)

Hot connection device (PSJ)

Cold Start: to start the UPS from battery without mains

Parallel configuration kit (Closed Loop)

Battery cabinets empty or for extended runtimes

Battery temperature sensor

Top Cable Entry cabinets

IP rating IP31/IP42

BATTERY CABINET

MODELS	BB 1400 384-B1	BB 1400 384-B2 / BB 1400 384-B3 BB 1400 384-B4	BB 1900 396-L6 / BB 1900 396-L7 BB 1900 396-L8 / BB 1900 396-L9
UPS MODELS	MPT 10-60 / MPM 10-60	MPT 10-80 / MPM 10-80	MPT 100-200 / MPM 100
Dimensions [mm]	255	1400 Tao	006L

CABINETS WITH TOP ACCESS FOR CABLES SINGLE-PHASE ISOLATION TRANSFORMERS

MODELS	TCE MPT 100-200	MODELS	TBX 10 M - TBX 80 M	TBX 100 M
UPS MODELS	MPT 100-200 / MPM 100	UPS MODELS	MPM 10-80	MPM 100
Dimensions [mm]	006L	Dimensions [mm]	640	0061

THREE-PHASE ISOLATION TRANSFORMERS

MODELS	TBX 10 T - TBX 80 T	TBX 100 T - TBX 160 T	TBX 200 T
UPS MODELS	MPT 10-80 / MPM 10-80	MPT 100-160 / MPM 100	MPT 200
Dimensions [mm]	1400 1400	640 860	0064 000

MODELS	MPM 10 BAT	MPM 15 BAT	MPM 20 BAT	MPM 30	MPM 40	MPM 60	MPM 80	MPM 100	
INPUT									
Rated voltage [V]	380 / 400 / 415 three-phase								
Voltage tolerance [V]				400 +20% -25	5% @ full load	1			
Frequency [Hz]				45	- 65				
Soft start		0 - 100% in 120 sec. (selectable)							
Permitted frequency tolerance			±2% (selecta	able from ±1%	to ±5% from	front panel)			
Standard equipment provided			Back Fee	ed protection;	separable by	pass line		_	
BYPASS									
Rated voltage [V]			220) / 230 / 240	single-phase	+ N			
Rated frequency [Hz]				50 or 60 (s	selectable)				
ОИТРИТ									
Nominal power [kVA]	10	15	20	30	40	60	80	100	
Active power [kW]	9	13.5	18	27	36	54	72	90	
Number of phases					1				
Rated voltage [V]			220 / 230) / 240 single-	-phase + N (se	electable)			
Static stability				<u>±</u> ′	1%				
Dynamic stability				±5% in 1	I0 msec.				
Voltage distortion		<1% with linear load / <3% with non-linear load							
Crest factor [lpeack/lrms]	3:1								
Frequency stability on battery				0.0	15%				
Frequency [Hz]				50 or 60 (s	selectable)				
Overload	110% for 60 min.; 125% for 10 min.; 150% for 1 min.								
BATTERIES									
Type			VRLA AGM /	GEL; NiCd; Su		n; Flywheels			
Residual ripple voltage					1%				
Recharge voltage compensation				-0.11% :	x V x °C				
Typical charge current				0.2 >	C10				
OVERALL SPECIFICATIONS									
Weight without batteries [kg]	200	220	230	255	302	416	616	665	
Dimensions (WxDxH) [mm]			555x740x1400			800x74	10x1400	800x800 x1900	
Remote signals				dry co	ntacts				
Remote controls				ESD and	d bypass				
Communications		Double	e RS232 + dry	contacts + 2 s	slots for comr	munications in	nterface		
Ambient temperature for the UPS				0 °C -	+40 °C				
Recommended temperature for battery life				+20 °C	- +25 °C				
Range of relative humidity				5-95% non-	-condensing				
Colour				Dark grey	RAL 7016				
Noise level at 1 m (ECO Mode) [dBA]	60 62								
IP rating				IP	20				
ECO Mode efficiency				up to	98%				
Standards	European directives: L V 2014/35/EU low voltage Directive EMC 2014/30/EU electromagnetic compatibility Directive Standards: Safety IEC EN 62040-1; EMC IEC EN 62040-2; RoHS compliant Classification in accordance with IEC 62040-3 (Voltage frequency Indioendent) VFI - SS - 111								
Classification in accordance with IEC 62040-3		(Voltage Frequency Independent) VFI - SS - 111							
	Pallet jack								

¹ For wider tolerance conditions apply.

BAT Also available with internal batteries.

MODELS	MPT 10 BAT	MPT 15 BAT	MPT 20 BAT	MPT 30	MPT 40	MPT 60	MPT 80
INPUT					J.	I.	I.
Rated voltage [V]	380 / 400 / 415 three-phase						
Voltage tolerance [V]			400 +	20% -25% @ fu	ll load¹		
Frequency [Hz]				45 - 65			
Soft start			0 - 100%	5 in 120 sec. (se	lectable)		
Permitted frequency			2% (selectable fr	-		ما)	
tolerance		<u></u>		0111 ±170 tO ±570		et) 	
Standard equipment provided			Back Feed pro	tection; separal	ble bypass line		
BYPASS							
Rated voltage [V]			380 / 40	0 / 415 three-p	hase + N		
Rated frequency [Hz]			50	or 60 (selectab	ole)		
OUTPUT							
Nominal power [kVA]	10	15	20	30	40	60	80
Active power [kW]	9	13.5	18	27	36	54	72
Number of phases		Į.		3 + N	J	Į.	1
Rated voltage [V]			380 / 400 / 41	5 three-phase +	- N (selectable)		
Static stability				±1%			
Dynamic stability				±5% in 10 msec			
Voltage distortion			<1% with linear	load / <3% with	non-linear load	k	
Crest factor [lpeack/lrms]	3:1						
Frequency stability on battery	0.05%						
Frequency [Hz]			50	or 60 (selectab	ole)		
Overload	110% for 60 min.; 125% for 10 min.; 150% for 1 min.						
BATTERIES							
Туре	VRLA AGM / GEL; NiCd; Supercaps; Li-ion; Flywheels						
Residual ripple voltage				<1%			
Recharge voltage compensation				-0.11% x V x °C			
Typical charge current				0.2 x C10			
OVERALL SPECIFICATIONS							
Weight without batteries [kg]	228	241	256	315	335	460	520
Dimensions (WxDxH) [mm]			555x740x1400			800x74	10x1400
Remote signals				dry contacts			
Remote controls	ESD and bypass						
Communications		Double RS	232 + dry contac	cts + 2 slots for	communication	ns interface	
Ambient temperature for the UPS	0 °C - +40 °C						
Recommended temperature for battery life				+20 °C - +25 °C			
Range of relative humidity	5-95% non-condensing						
Colour			D	ark grey RAL 70	16		
Noise level at 1 m (ECO Mode) [dBA]	60 62						
P rating				IP20			
ECO Mode efficiency				up to 98%			
Standards	European directives: L V 2014/35/EU low voltage Directive EMC 2014/30/EU electromagnetic compatibility Directive Standards: Safety IEC EN 62040-1; EMC IEC EN 62040-2; RoHS compliant Classification in accordance with IEC 62040-3 (Voltage frequency Indioendent) VFI - SS - 111						
Classification in accordance	(Voltage Frequency Independent) VFI - SS - 111						
with EN 62040-3	Pallet jack						

¹ For wider tolerance conditions apply. BAT Also available with internal batteries.

MODELS	MPT 100	MPT 120	MPT 160	MPT 200			
INPUT		,					
Rated voltage [V]		380 / 400 / 4	15 three-phase				
Voltage tolerance [V]	400 +20% -25% @ full load¹						
Frequency [Hz]		45	- 65				
Soft start		0 - 100% in 120	sec. (selectable)				
Permitted frequency tolerance		±2% (selectable from ±1%	6 to ±5% from front panel)				
Standard equipment provided	Back Feed protection; separable bypass line						
BYPASS							
Rated voltage [V]		380 / 400 / 415	three-phase + N				
Rated frequency [Hz]		50 or 60 (selectable)				
OUTPUT							
Nominal power [kVA]	100	120	160	200			
Active power [kW]	90	108	144	180			
Number of phases		3 -	+ N	,			
Rated voltage [V]		380 / 400 / 415 three-	phase + N (selectable)				
Static stability		±	1%				
Dynamic stability		±5% in	10 msec.				
Voltage distortion		<1% with linear load / <	:3% with non-linear load				
Crest factor [lpeack/lrms]	3:1						
Frequency stability on battery	0.05%						
Frequency [Hz]	50 or 60 (selectable)						
Overload	110% for 60 min.; 125% for 10 min.; 150% for 1 min.						
BATTERIES							
Туре	VRLA AGM / GEL; NiCd; Supercaps; Li-ion; Flywheels						
Residual ripple voltage	<1%						
Recharge voltage compensation	-0.11% x V x °C						
Typical charge current		0.2	x C10				
OVERALL SPECIFICATIONS							
Weight [kg]	620	640	700	800			
Dimensions (WxDxH) [mm]		800x80	00x1900				
Remote signals		dry co	ontacts				
Remote controls	ESD and bypass						
Communications	Double RS232 + dry contacts + 2 slots for communications interface						
Ambient temperature for the UPS	0 °C - +40 °C						
Recommended temperature for battery life	+20 °C - +25 °C						
Range of relative humidity	5-95% non-condensing						
Colour		Dark grey	/ RAL 7016				
Noise level at 1 m (ECO Mode) [dBA]	65 68						
IP rating		IP	20				
ECO Mode efficiency		up to	98%				
Standards	European directives: L V 2014/35/EU low voltage Directive EMC 2014/30/EU electromagnetic compatibility Directive Standards: Safety IEC EN 62040-1; EMC IEC EN 62040-2; RoHS compliant Classification in accordance with IEC 62040-3 (Voltage frequency Indioendent) VFI - SS - 111						
Classification in accordance with EN 62040-3	(Voltage Frequency Independent) VFI - SS - 111						
Moving the UPS		Palle	t jack				

¹ For wider tolerance conditions apply.

ITALY

LEGNAGO (VR) Head Office

Viale Europa, 7 37045 LEGNAGO (Verona) Tel +39 0442 635811

CORMANO (MI) Sales Office

Via Somalia, 20 20032 CORMANO (Milano) Tel +39 02 663271

Visit www.riello-ups.com/bases for contact details.

WORLDWIDE SUBSIDIARY COMPANIES

USA

RPS America, Inc.

8808 Beckett Rd West Chester, OH 45069 Tel +1-513-282-3777

UNITED KINGDOM

RIELLO UPS Ltd.

Unit 50 Clywedog Road North Wrexham Industrial Estate Wrexham LL13 9XN Tel +44 800 269 394

CONSTANT POWER SERVICES Ltd.

Riello House, Works Road, Letchworth SG6 1AZ Hertfordshire Tel +44 330 1230125

GERMANY

RIELLO UPS GmbH

Wilhelm-Bergner-Str. 9b 21509 Glinde Tel +49 40 / 527 211-0

RIELLO POWER SYSTEMS GmbH

Neufahrner Str. 12b 85375 Neufahrn/Grüneck Tel +49 8165 / 9458-0

FRANCE

RIELLO ONDULEURS S.a.r.l.

4 Rue du Bois Chaland, ZAC du Bois Chaland 91090 Lisses Tel +33 1 60 875454

SPAIN

RIELLO ENERDATA s.l.u.

C/ Labradores, 11 Parque Empresarial Prado del Espino 28660 Boadilla del Monte Madrid Tel +34 916 333 000

RIELLO TDL s.l.

C/Berguedà, 6 bis Pol. Ind. Plà de la Bruguera 08211 Castellar del Vallès, Barcelona Tel +34 902 02 66 54

ROMANIA

RIELLO UPS ROMANIA S.r.l.

Str. Varsovia Nr. 4 307160 Dumbravita Timis County - Romania Tel +40 256 214 681

POLAND

RIELLO DELTA POWER Sp. z o.o.

ul. Krasnowolska 82 R 02-849 Warszawa Tel +48 22 379 17 00

AUSTRALIA

RIELLO UPS AUSTRALIA Pty. Ltd.

Unit 4, 60-68 Box Road Taren Point Tel +61 2 9531 1999

ASIA PACIFIC

RIELLO UPS SINGAPORE Pte Ltd.

No. 506 Chai Chee Lane. #07-01, Singapore 469026 Tel +65 6441 2005

CHINA

Riello UPS (Asia) Co., Ltd.

NO.4569, Huaning Road Minhang District, 201109 Shanghai Tel +86 21 50464748

INDIA

RIELLO POWER INDIA Pvt. Ltd.

318, 3rd Floor, Time Tower, MG Road, Gurgaon (HR) - 122002 Tel: +91-124-4727134

ARABIAN PENINSULA

RIELLO UPS Middle East FZ-LLC

Dubai Science Park North Tower, 8th Floor, Office 801N Al Barsha South, 500767 Tel. +971 4 5787563







